

Description:

- Fully encapsulated high voltage units with one or two high voltage outputs.
- Different maximum voltage ratings from 50kV to 150kV with positive or negative polarity.
- Maximum output power up to 120W.
- The high voltage units are operated by REMO-HSE control units HV-Control 140M or HV-Control 140C.

Features:

- > 0 to 36 VDC operating voltage.
- Compact design.
- All high voltage units come with a completely closed aluminum housing.
- Protection class IP65
- All high voltage units permanently operate at maximum rated voltage even at maximum rated current.

- Integrated overvoltage and overcurrent protection circuits ensure that rated voltage and current values do not exceed by more than 10%.
- There is no high voltage in case of cable break of the supply line.

Options:

- Some units are available with a second high voltage output.
- Completely closed stainless steel housing (IP67)

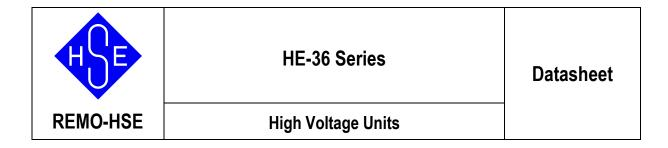
Typical Applications:

- Surface treatment, for example oiling,
- Surface finishing with powder, wet paint or flocking

he-series-36-120w ds en 02.docx

➢ Etc.

-		120W_db_eh_02hdoek
Date:	REMO-HSE Hochspannungselektronik GmbH, Straubinger Str. 28, D - 94372 Rattiszell	Page
2012-03	Tel.: +49 (0) 9964 / 6406 - 0 * Fax: +49 (0) 9964 / 6406 - 20 * Email: info@remo-hse.de	1 / 8

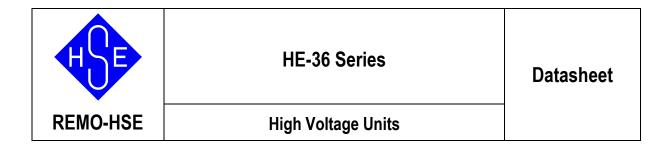


Technical Specifications

Input and Output (Standard rated output values see model selection table)				
Input:	Operating voltage:0 to 36 VDC (-10 %, +10%)Auxiliary voltage:ca. +15 VDC bis +18 VDCOperating current:max. 3,5A (100W), 4A (120W)Auxiliary current:max. 50mA			
Output:	Continuous adjustment from 0% to 100% of the rated voltage or current via the control unit HV-Control 140M or HV-Control 140C.			
	Available with either positive or negative polarity with respect to chassis ground.			
Efficiency:	Better than 80% at rated values			

Special Features			
Automatic Safety Shutdowns:	The unit features a voltage ramp-up protection as well as an overcurrent protection. If the output voltage exceeds ca. 110% of the rated voltage or the current in the high voltage circuit ca. 110% of the rated current, an automatic safety shutdown is activated. To restart the high voltage unit the operating voltage must be reduced to zero Volt for a few seconds.		
Line Interruption Detection:	In case of interruption of the supply line (ground, operating voltage or auxiliary voltage) no voltage is applied at the high voltage output. An interruption of the sense lines detects the external control unit HV-Control 140M or HV-Control 140C which then shuts down.		
Shielded Measuring Outputs:	Actual voltage:	analogue 0 to 10 V for 0 to rated output voltage. (output resistor: 50 Ohm)	
	Actual current:	analogue 0 to 10 V for 0 to rated current (output resistor: 50 Ohm)	
Undervoltage shutdown:	The operating voltage must be at least 3V.		
High Voltage Connection:	Dry plug connection with 4mm socket (insertion depth depends on the rated voltage).		

	he-series-	86-120w_ds_en_02.docx
Date:	REMO-HSE Hochspannungselektronik GmbH, Straubinger Str. 28, D - 94372 Rattiszell	Page
2012-03	Tel.: +49 (0) 9964 / 6406 - 0 * Fax: +49 (0) 9964 / 6406 - 20 * Email: info@remo-hse.de	2/8



Environmental Data	
Operating Temperature Range:	0 to +45°C (type T80 up to +80°C)
Storage Temperature Range:	-25 to +70°C
Humidity:	80% maximum relative humidity up to +31°C, reducing linearly to 50% at +45°C.
	Non condensing (ref. EN61010-1).
Altitude:	0 to 2000m

Protection

- Automatic over-voltage and over-current shutdown.
- In case of a cable break in the supply line no high voltage is applied to the output.
- High Voltage Output 100 % short-circuit proof against ground.

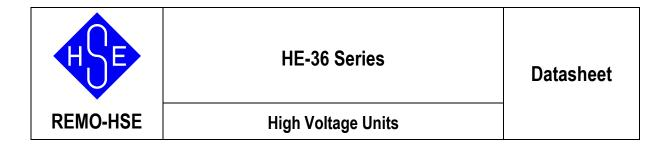
Connection to HV-Control 140M or HV-Control 140C				
Pin	Designation	Function	Voltage	
А	P-GND	Power Ground	0 V	
В	V1	Operating voltage	0 to 36 VDC	
С	V2	Auxiliary voltage	15 to 18 VDC	
D	V _{FB}	Actual Voltage	0 to 10 VDC	
Е	C _{FB}	Actual Current	0 to 10 VDC	

Mechanical Data	
Housing:	Aluminum case
Dimensions(approx.):	See model selection table
Weight:	See model selection table
Classification:	IP 65

Options

- Some units are also available with a second high voltage output (fixed ratio as compared to first high voltage output e.g. 50% or 75%)
- Some units have an extended operating temperature range up to +80°C
- Completely closed stainless steel housing with protection class IP67
- Reduced insertion depth of the high voltage connection using high voltage grease

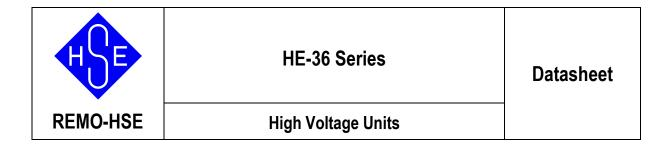
	he-series-3	6-120w_ds_en_02.docx
Date:	REMO-HSE Hochspannungselektronik GmbH, Straubinger Str. 28, D - 94372 Rattiszell	Page
2012-03	Tel.: +49 (0) 9964 / 6406 - 0 * Fax: +49 (0) 9964 / 6406 - 20 * Email: info@remo-hse.de	3 / 8

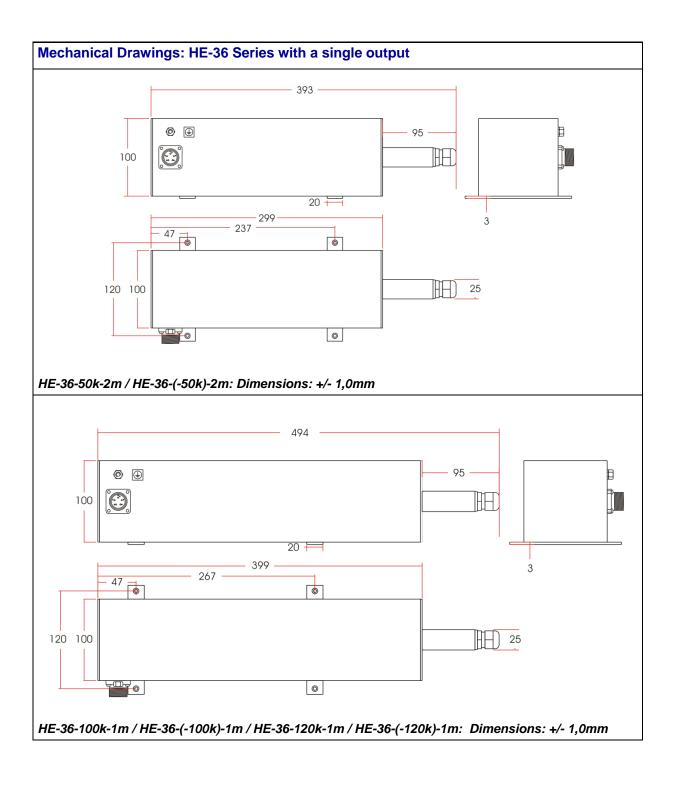


Model Selection Tabl	e*):				
	Model designation for positive and negative Polarity	Rated Voltage (kV)	Rated Current (mA)	Dimensions L×B×H (mm)	Weight (kg)
Single Output		· ·			
	HE-36-50k-2m HE-36-(-50k)-2m	50	2	393×100×100	3,5
i -	HE-36-100k-1m HE-36-(-100k)-1m	100	1	494×100×100	5,6
i a	HE-36-120k-1m HE-36-(-120k)-1m	120	1	494×100×100	5,6
	HE-36-150k-750 HE-36-(-150k)-750	150	0,75	580×100×100	6,5
Two Outputs					
	HE-36-100/40k-1m HE-36-(-100/-40k)-1m	100/40	1	589×100×100	5,7
	HE-36-100/40k-1m HE-36-(-100/-40k)-1m (customized design)	100/40	1	724×100×100	5,7
	HE-36-120/110k-1m HE-36-(-120/-110k)-1m	120/110	1	494×100×100	5,7
Single Output, T80					
14	HE-36-100k-500-T80 HE-36-(-100k)-500-T80	100	0,5	500, Ø 72	2,5

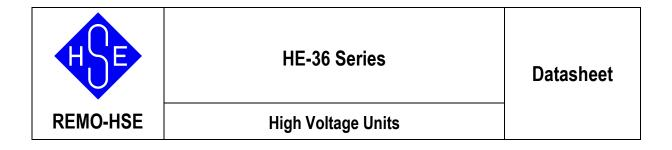
*) Further models are available on request.

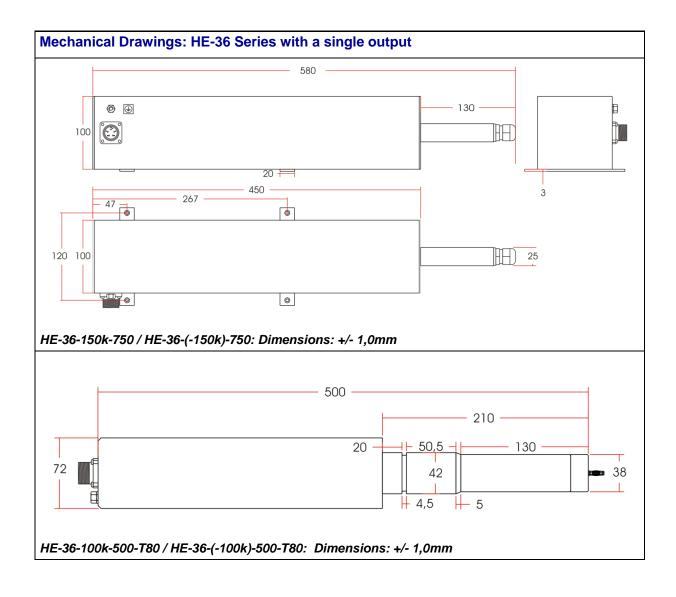
	he-series-	6-120w_ds_en_02.docx
Date:	REMO-HSE Hochspannungselektronik GmbH, Straubinger Str. 28, D - 94372 Rattiszell	Page
2012-03	Tel.: +49 (0) 9964 / 6406 - 0 * Fax: +49 (0) 9964 / 6406 - 20 * Email: info@remo-hse.de	4 / 8






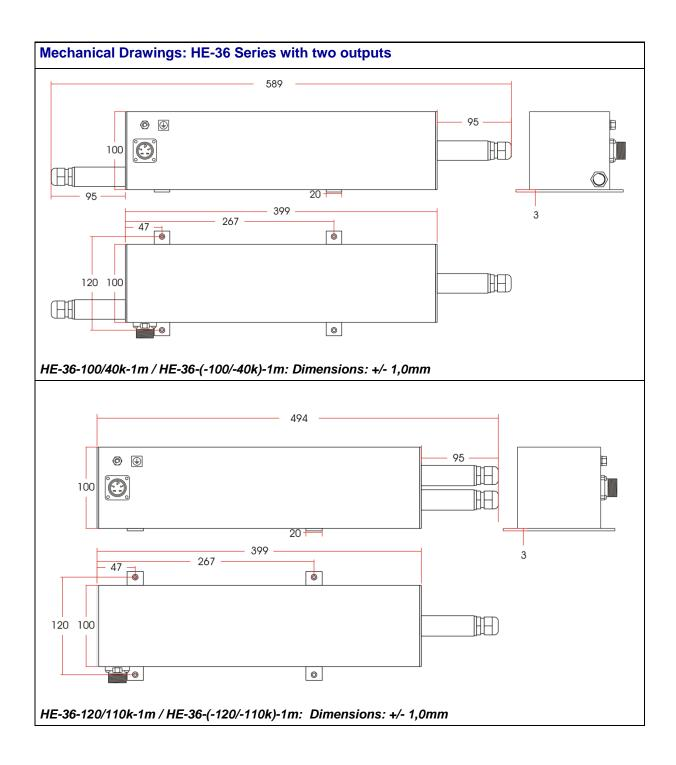
	he-series-36	-120w_ds_en_02.docx
Date:	REMO-HSE Hochspannungselektronik GmbH, Straubinger Str. 28, D - 94372 Rattiszell	Page
2012-03	Tel.: +49 (0) 9964 / 6406 - 0 * Fax: +49 (0) 9964 / 6406 - 20 * Email: info@remo-hse.de	5 / 8



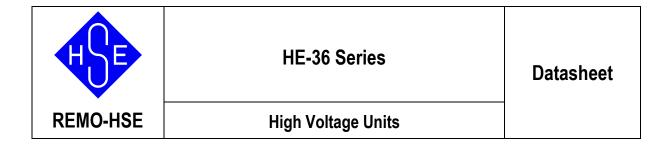


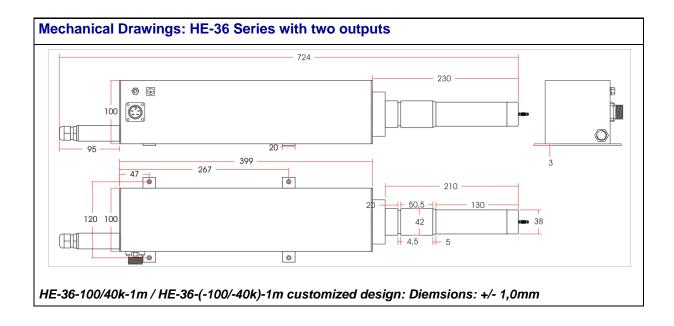
	he-series-36	-120w_ds_en_02.docx
Date:	REMO-HSE Hochspannungselektronik GmbH, Straubinger Str. 28, D - 94372 Rattiszell	Page
2012-03	Tel.: +49 (0) 9964 / 6406 - 0 * Fax: +49 (0) 9964 / 6406 - 20 * Email: info@remo-hse.de	6/8





	he-s	he-series-36-120w_ds_en_02.docx	
Date:	REMO-HSE Hochspannungselektronik GmbH, Straubinger Str. 28, D - 94372 Rattiszell	Page	
2012-03	Tel.: +49 (0) 9964 / 6406 - 0 * Fax: +49 (0) 9964 / 6406 - 20 * Email: info@remo-hse.de	7 / 8	





	he-series-36	he-series-36-120w_ds_en_02.docx		
Date:	REMO-HSE Hochspannungselektronik GmbH, Straubinger Str. 28, D - 94372 Rattiszell	Page		
2012-03	Tel.: +49 (0) 9964 / 6406 - 0 * Fax: +49 (0) 9964 / 6406 - 20 * Email: info@remo-hse.de	8 / 8		